HS-107 Accelerometer

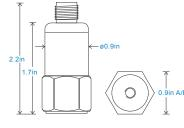
AC acceleration output via M12 Connector

Key Features

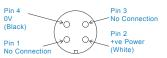
- Line drive
- · Customizable features
- · For use with data collector

Industries

Building services, Pulp and Paper, Mining, Metals, Utilities, Automotive, Water, Pharmaceutical



Connection Details



Technical Performance

Mounted Base Resonance	see 'How To Order' table (nominal)
Sensitivity	see: 'How To Order' table ±10%
	Nominal 80Hz at 72°F
Frequency Response	120cpm (2Hz) to 600kcpm (10kHz) ± 5%
	90cpm (1.5Hz) to 720kcpm (12kHz) ± 10%
	48cpm (0.8Hz) to 900kcpm (15kHz) ± 3dB
Isolation	Base isolated
Range	see: 'How To Order' table
Transverse Sensitivity	Less than 5%

Case Material
Sensing Element/Constr
Mounting Torque

Mechanical

ruction Ν Weight Sheilded Cable Assembly

Stainless Steel PZT/Compression 5.9ft. lbs 3.7 oz. (nominal) body only HS-AC010 - straight HS-AC011 - right angle see: 'How To Order' table

Electrical	
Electrical Noise	0.1mg max
Supply Voltage	7.5 - 24Volts DC
Bias Current	3.5mA
Settling Time	2 seconds
Output Impedance	200 Ohms max.
Case Isolation	>10 ⁸ Ohms at 500 Volts

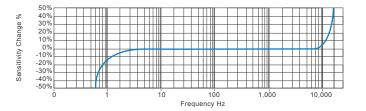
Environmental

Mounting Threads

Operating Temperature Range Sealing Maximum Shock EMC

-67 to 284°F IP67 5000g EN61326-1:2013

Typical Frequency Response



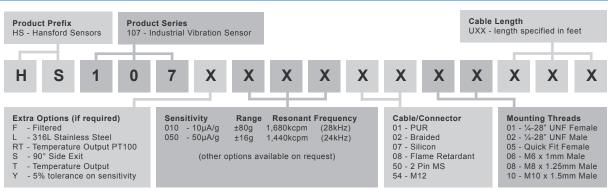
Applications

Fans, Motors, Pumps, Compressors, Centrifuges, Conveyors, Air Handlers, Gearboxes, Rolls, Dryers, Presses, Cooling, VAC, Spindles, Machine Tooling, Process Equipment

Vibration sensor should be firmly fixed to a flat surface (spot face surface may be needed to be produced and cable anchored to sensor body.)



How To Order





www.hansfordsensors.com sales@hansfordsensors.com



We reserve the right to alter the specification of this product without prior notice TS096U.8