# HS-004IS ATEX Low Power Accelerometer Capsule AC acceleration output

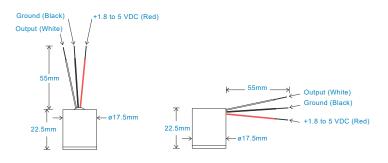
### **Key Features**

- OEM Capsule
- · Low voltage
- Ultra low power consumption

#### Industries

Building services, Pulp and Paper, Mining, Metals, Utilities, Automotive, Water, Pharmaceutical





rechnical renormance	
Mounted Base Resonance	see 'How To Order' table (nominal)
Sensitivity	see: 'How To Order' table ±10%
	Nominal 80Hz at 22°C
Frequency Response	0.3Hz (18cpm) to 15kHz (900kcpm) ± 3dB
Isolation	Base isolated
Range	see: 'How To Order' table @ 5V power
Transverse Sensitivity	Less than 5%
Broadband Resolution	<500 µg
Amplitude Linearity	±1%

Case Material
Sensing Element/Construction

Mechanica

Weight

Sealing

EMC

Stainless Steel PZT/Shear 18gms (nominal)

-40 to 120°C

EN61326-1:2013

150 µg/gauss

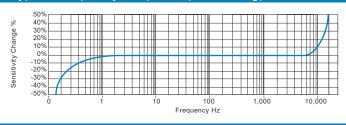
IP55

5000g

ectrical	
еспса	

Electrical Noise	< 500µg
Power Requirements	see: 'How To Order' table
Current Consumption	100µA nominal at 5V supply (60µA at 1.8V)
Bias Voltage	50% of supply voltage
Settling Time	1 second
Output Impedance	100 Ohms max.
Case Isolation	>108 Ohms at 500 Volts

# Typical Frequency Response (at 100mV/g)



#### **Applications**

Environmental

Maximum Shock

**Operating Temperature Range** 

Electromagnetic Sensitivity

Fans, Motors, Pumps, Compressors, Centrifuges, Conveyors, Air Handlers, Gearboxes, Rolls, Dryers, Presses, Cooling, VAC, Spindles, Machine Tooling, Process Equipment

#### Certificates











# HS-004IS ATEX Low Power Accelerometer Capsule

AC acceleration output

## Intrinsically Safe Requirements

Certificate details: Group II	IECEx BAS 18.0072U			Applied to	Product	EN IEC 60079-0:2018		
В	Baseefa18ATEX0110U					EN 60079-11:2012		
		⊛II 1G						
	Ex ia IIC T	6T1 G					IEC 60079-0 Edition 7 2017	
							IEC 60079-11 Edition 6 2011	
Terminal Parameters Ui = 5.2V, Ii =	367m4 Pi =	305mW						
	,	i = 12pF						
		Li = 0						
		LI = 0						
Certified temperature range:								
	T				l	I		
	Т6	T5	T4	T3	T2	T1		
Mounted in free space (11K surface temperature rise)	69°C	84ºC	110ºC	110ºC	110ºC	110ºC		
Mounted in enclosed space with approximately	63.5°C	78.5°C	110ºC	110ºC	110ºC	110ºC		
61cm3 of free space around the capsule (16.5K								
surface temperature rise)								
Mounted in enclosed space with approximately	60°C	75ºC	110ºC	110ºC	110ºC	110ºC		

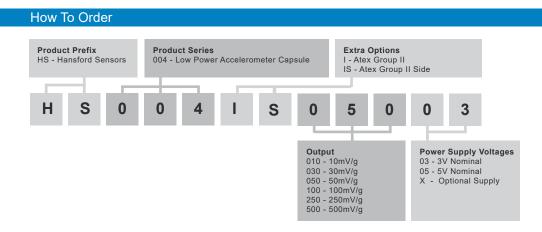
Schedule of Limitations:

temperature rise)

40cm3 of free space around the capsule (20K surface

1. The piezo-electric crystal within the assembly is internally protected by adequately rated, triplicated zener diodes and so no further consideration is required.

2. The HS-004I Capsule shall be completely encased within an equipment enclosure providing a degree of ingress protection of at least IP20.





www.hansfordsensors.com sales@hansfordsensors.com

